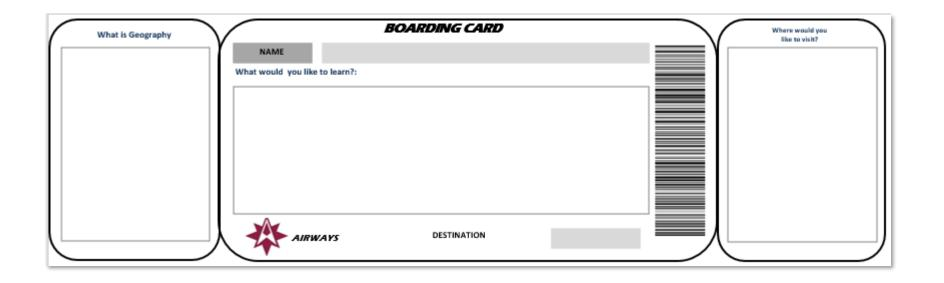




WHERE WILL YOUR JOURNEY TAKE YOU? Watch the Youtube link below from 1.25 until the end to see how wonderful the world is.

https://youtu.be/Zh4V0vfN5QE?t=155






This is your Captain speaking you have arrived... Your task is research 1 country you would love to visit. Write on your boarding card 3-5 key facts. E.g. capital city, climate, animals, attractions.

What is Geography	BOARDING CARD	Where would you like to visit?
ľ	NAME	
	What would you like to learn?:	
\/	AIRWAYS DESTINATION	


Departures



Your final task is to use the information you have just found out about 1 country to create a doodle for Google. This is where you need to decorate the logo to represent the country you researched.











Congratulations you have arrived back safely to Arnewood. Fill in your landing card and postcard home. Safe journey home! We look forward to seeing you in September!

rour Doodle for Google	LANDING CARD	Next Destination
	Dear	
	I am writing to tell you all about my G Journey. I ha	ive
	learnedand	
	It was	1
	would like to learn more about Geography because	
	See you soon	
	AIRWAYS DESTINATION REACHED	

Bring your boarding

card and doodle for

Google into your first

Geography lesson to get ADDs!

Describe your Doodle for Google	LANDING CARD	,	Next Destination
	Dear		
	I am writing to tell you all about my G	Journey. I have	
	learned,,	and	
	It was	·	
	I would like to learn more about Geography because		
		·	
	See you soon		
	AIRWAYS DESTINATION REACHED		